

Surface Mount Plastic PIN Diodes

M/A-COM Products Rev. V20

Features

- **Industry Standard Surface Mount Packages**
- Lead-Free (RoHS Compliant) Equivalents Available with 260 °C Reflow Compatibility
- Low Loss, High Isolation Switching Diodes
- Low Distortion Attenuator Diodes
- Single and Dual Diode Configurations
- Tape and Reel Packaging

Description and Applications

M/A-COM offers silicon PIN diodes in five standard. low cost, surface mount plastic packages for use as switches and attenuators. These diodes are offered with standard Sn/Pb plating, as well as with 100% matte Sn plating on our RoHS compliant devices. M/A-COM's PIN diodes feature a variety of 1-region lengths resulting in lower resistance, and lower capacitance devices for various microwave control circuit applications.

MA4P275/MA4P7436/MADP-007436 The series offer the lowest series resistance for best performance as low loss series switches and high isolation shunt switches.

The MA4P789/ MA4P7433/MADP-007433 series have the lowest capacitance and offers the highest isolation in series and series-shunt switches through 3GHz.

The MA4P282/ MA4P7447/MADP-007155 series, the MA4P274/MA4P7455/ MADP-007455 series and the MADP-007448 series are general purpose PIN diodes useful as either switches or attenuators.

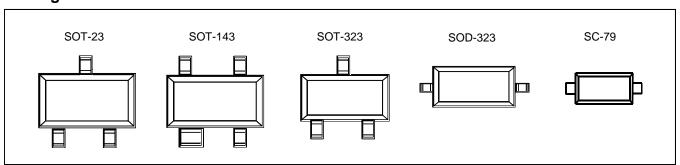
The MA4P277/MA4P7437/MADP-007437 series and MA4P278/MA4P7438/MADP-007438 series device have thicker intrinsic regions to provide lower distortion in attenuator circuits.

The MA4P290/MADP-007167 series devices have the thickest I-Region, offering the lowest distortion and highest IP3 for current controlled attenuator circuits. These devices are ideal for AGC functions for infrastructure and CATV applications.

These parts are available as single diodes, series tees (ST), series tee reverse (STR), common cathode pairs (CK), common anode pairs (CA), and unconnected pairs in the respective featured packages.

M/A-COM's PIN diodes are available in the SOT-23 (case style 287), the SOT-143 (case style 1068), the SOT-323/SC-70 (3L) (case style 1146), the SOD-323 (case style 1141), SC-79 (case style 1279) packages. These packages are supplied on tape and reel for automatic pick and place assembly. The tape and reel suffix designation is a "T" at the end of the part number.

Package Outlines



- Europe Tel: 44.1908.574.200 / Fax: 44.1908.574.300
- Asia/Pacific Tel: 81.44.844.8296 / Fax: 81.44.844.8298 Visit www.macom.com for additional data sheets and product information.



Surface Mount Plastic PIN Diodes

M/A-COM Products Rev. V20

Absolute Maximum Ratings @ 25 °C1 (Unless Otherwise Noted)

| Parameter | Absolute Maximum |
|---|---------------------|
| Operating Temperature | -65°C to +150 °C |
| Storage Temperature | -65°C to +125 °C |
| Junction Temperature | + 175 °C |
| RF C.W. Incident Power @ 25 °C: | |
| MA4P282 / MA4P7447/MADP-007155 Series(θ die = 15 °C/W), RF & DC Incident De-rating Coefficient = -21.3 mW / °C | + 32 dBm |
| MA4P275 / MA4P7436/MADP-007436 Series(θ die = 25 °C/W), RF & DC Incident De-rating Coefficient = -16.8 mW / °C | + 31 dBm |
| MA4P278 / MA4P7438/MADP-007438Series (θ die = 30 °C/W), RF & DC Incident De-rating Coefficient = -13.3 mW / °C | + 30 dBm |
| MA4P274 / MA4P7455/MADP-007455 Series (θ die = 35 °C/W), RF & DC Incident De-rating Coefficient = -13.3 mW / °C | + 30 dBm |
| MA4P277 / MA4P7437/MADP-007437 Series (θ die = 45 °C/ W), RF & DC Incident De-rating Coefficient = -13.3 mW / °C | + 30 dBm |
| MA4P290 / MADP-007167 Series (θ die = 55 °C/W), RF & DC Incident De-rating Coefficient = -13.3 mW / °C | + 30 dBm |
| $MA4P789 / MA4P7433 / MADP-007433 \ Series (\ \theta \ die = 80 \ ^{\circ}C / \ W \), \ RF \ \& \ DC \ Incident \ De-rating \ Coefficient = -10.7 \ mW / \ ^{\circ}C$ | + 29 dBm |
| MADP-007448 Series(θ die = 80 °C/W), RF & DC Incident De-rating Coefficient = - 10.7 mW/°C | + 32 dBm |
| Total (RF + DC) Power Dissipation @ 25 °C | |
| (SOT-23, SOT-143) : RF & DC Dissipated De-rating Coefficient = - 33.3 mW / °C | 250 mW |
| (SOT-323, SOD-323, SC-79) : RF & DC Dissipated De-rating Coefficient = - 26.7 mW / °C | 200 mW |
| Reverse Voltage | Voltage Rating |
| Forward Current | 150 mA DC |

^{1.} Operation of these devices above any one of these parameters may cause permanent damage.

Electrical Specifications @ 25°C

| | | | | | Nominal Chara | cteristics |
|----------------------------|--------------------------------|--|--|---|---------------------------------------|---------------------------------|
| Standard Part Number | RoHS Compliant Part Number | Reverse Voltage ² (V) | Total Capacitance ³ Max. (pF) | RS @ 10 mA ⁴ Max. (Ohms) | Carrier Lifetime ⁵ (μs) | I-Region Thickness (mils) |
| MA4P275 | MA4P7436 MADP-007436 Series | 75 | 1.00 @ 20V | 0.5 | 0.2 | 0.4 |
| MA4P789 | MA4P7433 MADP-007433 Series | 75 | 0.35 @ 20V | 1.5 | 0.2 | 0.4 |
| MA4P282 | MA4P7447 MADP-007155 Series | 100 | 1.20 @ 20V | 0.6 | 1.0 | 0.8 |
| | MADP-007448 Series | 100 | 0.25 @ 50V | 2.0 | 0.4 | 0.6 |
| MA4P274 | MA4P7455 MADP-007455 Series | 100 | 0.35 @ 50V | 3.0 | 1.0 | 2.0 |
| MA4P277 | MA4P7437 MADP-007437 Series | 200 | 0.35 @ 50V | 6.0 | 2.0 | 4.0 |
| MA4P278 | MA4P7438 MADP-007438 Series | 200 | 0.35 @ 50V | 10.0 | 3.0 | 5.0 |
| MA4P290 | MADP-007167 | 200 | 0.30 @ 50V | 16.0 | 3.0 | 7.0 |

^{2.} The reverse current will not exceed 10 μ A at the reverse voltage rating.

[•] North America Tel: 800.366.2266 / Fax: 978.366.2266

[•] Europe Tel: 44.1908.574.200 / Fax: 44.1908.574.300

Visit www.macom.com for additional data sheets and product information.



Surface Mount Plastic PIN Diodes

M/A-COM Products Rev. V20

Packaging and Configurations

| | С <u>—</u> | Ę | | | |
|-------------------------|---|--------------------------|-------------------------------|-------------------------|-------------------------------|
| | Si | ingle | | S | ingle |
| ; | SC-79 | S | OD-323 | S | OT-23 |
| Standard Part Number | RoHS Compliant Part Number | Standard Part Number | RoHS Compliant Part Number | Standard Part Number | RoHS Compliant Part Number |
| | MADP-007436-12790T | MA4P275-1141T | MA4P7436-1141T | MA4P275-287T | MA4P7436-287T |
| | MADP-007433-12790T | MA4P789-1141T | MA4P7433-1141T | MA4P789-287T | MA4P7433-287T |
| | | MA4P282-1141T | MA4P7447-1141T | MA4P282-287T | MA4P7447-287T |
| | MADP-007448-12790T | | MADP-007448-11410T | | MADP-007448-0287AT |
| | MADP-007455-12790T | MA4P274-1141T | MA4P7455-1141T | MA4P274-287T | MA4P7455-287T |
| | | MA4P277-1141T | MA4P7437-1141T | MA4P277-287T | MA4P7437-287T |
| | | MA4P278-1141T | MA4P7438-1141T | MA4P278-287T | MA4P7438-287T |
| | | MA4P290-1141T | MADP-007167-11410T | MA4P290-287T | MADP-007167-0287AT |
| Ls | $L_{\rm S} = 0.6{\rm nH}$ $L_{\rm S} = 1.3{\rm nH}$ $L_{\rm S} = 1.4{\rm nH}$ | | = 1.4 nH | | |
| C _P | = 0.10 pF | C _P = 0.11 pF | | C _P : | = 0.12 pF |

| | | | | | | <u>\</u> | | |
|-------------------------|----------------------------------|------------------------------|----------------------------|-------------------------|----------------------------------|------------------------------|----------------------------------|--|
| | Common | Cathode | | Common Anode | | | | |
| so | T-23 | SC7 | 0 (3L) | so | OT-23 | SC7 | 70 (3L) | |
| Standard Part Number | RoHS Compliant Part Number | Standard Part Num- ber | RoHS Compliant Part Number | Standard Part Number | RoHS Compliant Part Number | Standard Part Num- ber | RoHS Compliant Part Number | |
| MA4P275CK- 287T | MA4P7436CK- 287T | MA4P275CK- 1146T | MA4P7436CK- 1146T | MA4P275CA- 287T | MA4P7436CA-287T | MA4P275CA- 1146T | MA4P7436CA- 1146T | |
| MA4P289CK- 287T | MA4P7433CK- 287T | MA4P789CK- 1146T | MA4P7433CK- 1146T | MA4P789CA- 287T | MA4P7433CA-287T | MA4P789CA- 1146T | MA4P7433CA- 1146T | |
| MA4P282CK- 287T | MA4P7447CK- 287T | | | MA4P282CA- 287T | MA4P7447CA-287T | | | |
| | MADP-007448- 0287FT | | | | MADP-007448- 0287GT | | MADP-007448- 1146GT | |
| MA4P274CK- 287T | MA4P7455CK- 287T | MA4P274CK- 1146T | MA4P7455CK- 1146T | MA4P274CA- 287T | MA4P7455CA-287T | MA4P274CA- 1146T | MA4P7455CA- 1146T | |
| MA4P277CK- 287T | MADP-007437- 0287FT | | | MA4P277CA- 287T | MA4P7437CA-287T | | | |
| MA4P278CK- 287T | MADP-007438- 0287FT | | | MA4P278CA- 287T | MA4P7438CA-287T | | | |
| MA4P290CK- 287T | MADP-007167- 0287FT | | | | MADP-007167- 0287GT | | | |
| L _S = | 1.4 nH | L _S = | 1.3 nH | L _S = | = 1.4 nH | L _S = | 1.3 nH | |
| $C_P = 0$ | 0.12 pF | C _P = | 0.12 pF | C _P = | 0.12 pF | C _P = | 0.12 pF | |

[•] Europe Tel: 44.1908.574.200 / Fax: 44.1908.574.300

[•] Asia/Pacific Tel: 81.44.844.8296 / Fax: 81.44.844.8298



Surface Mount Plastic PIN Diodes

M/A-COM Products Rev. V20

Packaging and Configurations

| | Serie | s Tee | | Series Tee Reverse | | | |
|------------------------------------|----------------------------------|-------------------------|----------------------------------|---|----------------------------------|-------------------------------|----------------------------------|
| so | Г-23 | SC7 | 0 (3L) | so | T-23 | SC70 | 0 (3L) |
| Standard Part Number | RoHS Compliant Part Number | Standard Part Number | RoHS Compliant Part Number | Standard Part Number | RoHS Compliant Part Number | Standard Part Number | RoHS Compliant Part Number |
| MA4P275ST- 287T | MA4P7436ST- 287T | MA4P275ST- 1146T | MA4P7436ST- 1146T | MA4P275STR- 287T | MADP-007436- 0287DT | MA4P275STR- 1146T | MADP-007436- 1146DT |
| MA4P789ST- 287T | MA4P7433ST- 287T | MA4P789ST- 1146T | MA4P7433ST- 1146T | MA4P789STR- 287T | MADP-007433- 0287DT | MA4P789STR- 1146T | MADP-007433- 1146DT |
| MA4P282ST- 287T | MA4P7447ST- 287T | | | MA4P282STR- 287T | MADP-007155- 0287DT | | |
| | MADP-007448- 0287BT | | MADP-007448- 1146BT | | MADP-007448- 0287DT | | MADP-007448- 1146DT |
| MA4P274ST- 287T | MA4P7455ST- 287T | MA4P274ST- 1146T | MA4P7455ST- 1146T | MA4P274STR- 287T | MADP-007455- 0287DT | MA4P274STR- 1146T | MADP-007455- 1146DT |
| MA4P277ST- 287T | MADP-007437- 0287BT | | | MA4P277STR- 287T | MADP-007437- 0287DT | | |
| MA4P278ST- 287T | MADP-007438- 0287BT | | | MA4P278STR- 287T | MADP-007438- 0287DT | | |
| | MADP-007167- 0287BT | | | MA4P290STR- 287T | MADP-007167- 0287DT | | |
| L _S = 1 | .4 nH | L _S = | 1.3 nH | L _S = 1.4 nH L _S = 1.3 nH | | 1.3 nH | |
| | * | | | | ¥ | ¥ | |
| | Low Ind | luctance | | | Unconne | ected Pair | |
| | SO ⁻ | Γ-23 | | | SOT | Г-143 | |
| Stan Part N | dard umber | | ompliant lumber | | andard Number | RoHS Compliant Part Number | |
| MA4P290-LI-287T MADP-007167-0287HT | | MA4P275-1068T | | MA4P7 | 436-1068T | | |
| MADP-007433-0287HT | | MA4P789-1068T | | MA4P7 | 433-1068T | | |
| | | | | MADP-007 | 7448-1068ET | | |
| | | | | MA4P274-1068T MA4P7455-1068T | | | 455-1068T |
| | LS = (| 0.4 nH | | LS = 1.3 nH | | | |
| CP = 0.12 pF | | | CP = 0.12 pF | | | | |

[•] Europe Tel: 44.1908.574.200 / Fax: 44.1908.574.300

[•] Asia/Pacific Tel: 81.44.844.8296 / Fax: 81.44.844.8298

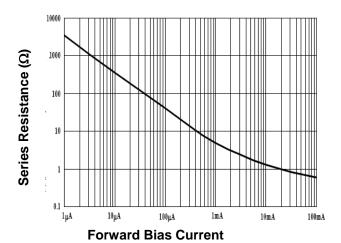


Surface Mount Plastic PIN Diodes

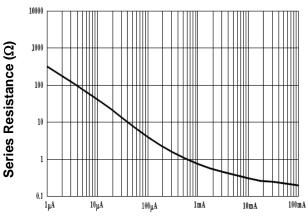
M/A-COM Products Rev. V20

Typical Forward Resistance vs DC Bias Current Curves @ 100 MHz

Resistance vs Forward Current (MA4P274 / MA4P7455 MADP-007155 Series)

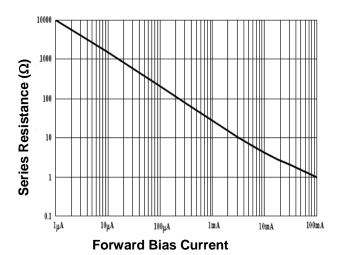


Resistance vs Forward Current (MA4P275 / MA4P7436 /MADP-007436 Series)

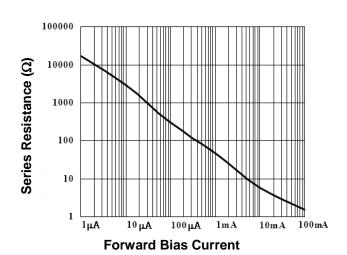


Forward Bias Current

Resistance vs Forward Current (MA4P277 / MA4P7437 /MADP-007437 Series)



Resistance vs Forward Current (MA4P278 / MA4P7438 /MADP-007438 Series)



PRELIMINARY: Data Sheets contain information regarding a product MA-COM Technical Solutions has under development. Performance is based on engineering tests. Specifications are typical. Mechanical outline has been fixed. Engineering samples and/or test data may be available. Commit-MA-COM Technical Solutions and its affiliates reserve the right to make changes to the ment to produce in volume is not guaranteed.

Europe Tel: 44.1908.574.200 / Fax: 44.1908.574.300

Asia/Pacific Tel: 81.44.844.8296 / Fax: 81.44.844.8298 Visit www.macom.com for additional data sheets and product information.

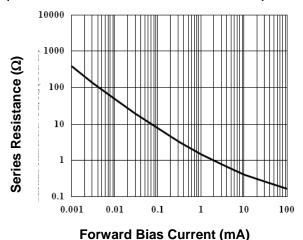


Surface Mount Plastic PIN Diodes

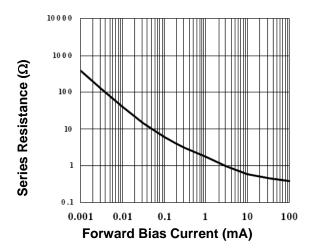
M/A-COM Products Rev. V20

Typical Forward Resistance vs DC Bias Current Curves @ 100 MHz

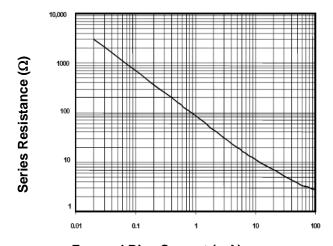
Resistance vs Forward Current (MA4P282 / MA4P7447 / MADP-007155 Series)



Resistance vs Forward Current (MA4P789 / MA4P7433/ MADP-007433 Series)

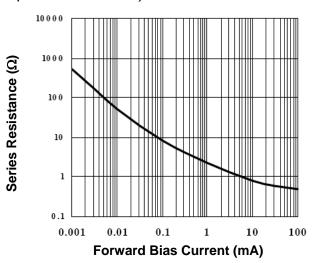


Resistance vs Forward Current (MA4P290 / MADP-007167 Series)



Forward Bias Current (mA)

Resistance vs Forward Current (MADP-007448 Series)



PRELIMINARY: Data Sheets contain information regarding a product MA-COM Technical Solutions has under development. Performance is based on engineering tests. Specifications are typical. ment to produce in volume is not guaranteed.

Asia/Pacific Tel: 81.44.844.8296 / Fax: 81.44.844.8298 Visit www.macom.com for additional data sheets and product information.

[•] North America Tel: 800.366.2266 / Fax: 978.366.2266

Europe Tel: 44.1908.574.200 / Fax: 44.1908.574.300



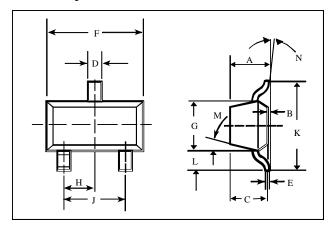
Surface Mount Plastic PIN Diodes

M/A-COM Products Rev. V20

Case Styles

SOT-23

Case Style 287

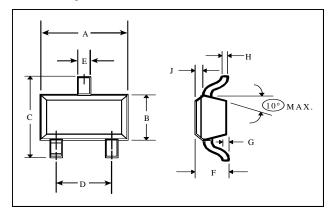


SOT-23 (Case Style 287)

| | INCHES | | MILLIM | ETERS |
|------|-----------------------|---------|--------------|-------|
| DIM. | MIN. | MAX. | MIN. | MAX. |
| Α | _ | 0.048 | _ | 1.22 |
| В | _ | 0.008 | _ | 0.20 |
| С | _ | 0.040 | _ | 1.00 |
| D | 0.013 | 0.020 | 0.35 | 0.50 |
| Е | 0.003 | 0.006 | 0.08 | 0.15 |
| F | 0.110 | 0.119 | 2.80 | 3.00 |
| G | 0.047 | 0.056 | 1.20 | 1.40 |
| Н | 0.037 | typical | 0.95 typical | |
| J | 0.075 | typical | 1.90 typical | |
| K | _ | 0.103 | _ | 2.60 |
| L | _ | 0.024 | | 0.60 |
| DIM. | GRADIENT | | | |
| М | 10° max. ⁶ | | | |
| N | 2°30° | | | |

6. Applicable on all sides

SOT-323 Case Style 1146



SOT-323 (Case Style 1146)

| | INC | HES | MILLIN | METERS |
|------|-----------|-------|--------|--------|
| DIM. | MIN. MAX. | | MIN. | MAX. |
| Α | 0.063 | 0.087 | 1.6 | 2.2 |
| В | 0.045 | 0.053 | 1.15 | 1.35 |
| С | 0.079 | 0.087 | 2.0 | 2.2 |
| D | 0.047 | 0.055 | 1.2 | 1.4 |
| E | 800.0 | 0.016 | 0.2 | 0.4 |
| F | 0.031 | 0.039 | 0.8 | 1.0 |
| G | _ | 0.004 | _ | 0.1 |
| Н | 0.003 | 0.006 | 0.08 | 0.15 |
| J | 0.004 | 0.010 | 0.1 | 0.25 |

[•] Europe Tel: 44.1908.574.200 / Fax: 44.1908.574.300

Asia/Pacific Tel: 81.44.844.8296 / Fax: 81.44.844.8298

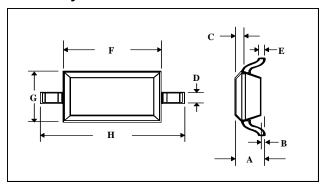


Surface Mount Plastic PIN Diodes

M/A-COM Products Rev. V20

Case Styles (Cont'd)

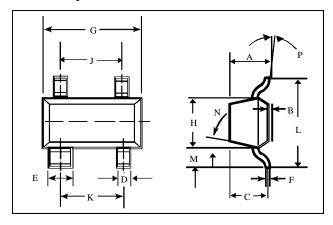
SOD-323 Case Style 1141



SOD-323 (Case Style 1141)

| | INC | HES | MILLIM | ETERS |
|------|-------|-----------|--------|-------|
| DIM. | MIN. | MIN. MAX. | | MAX. |
| Α | _ | 0.043 | _ | 1.1 |
| В | _ | 0.004 | _ | 0.1 |
| С | _ | 0.008 | _ | 0.2 |
| D | 0.010 | 0.016 | 0.25 | 0.4 |
| Е | 0.003 | 0.006 | 0.08 | 0.15 |
| F | 0.063 | 0.075 | 1.6 | 1.9 |
| G | 0.045 | 0.057 | 1.15 | 1.45 |
| Н | 0.091 | 0.106 | 2.3 | 2.7 |

SOT-143 Case Style 1068



SOT-143 (Case Style 1068)

| | INCHES | | INCHES MILLIMETER | | ETERS |
|------|------------|---------|-------------------|------|-------|
| DIM. | MIN. | MAX. | MIN. | MAX. | |
| Α | _ | 0.044 | _ | 1.10 | |
| В | | 0.004 | _ | 0.10 | |
| С | | 0.040 | _ | 1.00 | |
| D | 0.013 | 0.020 | 0.35 | 0.50 | |
| Е | 0.030 | 0.035 | 0.75 | 0.90 | |
| F | 0.003 | 0.006 | 0.08 | 0.15 | |
| G | 0.110 | 0.119 | 2.80 | 3.00 | |
| Н | 0.047 | 0.056 | 1.20 | 1.40 | |
| J | 0.075 | typical | 1.90 typical | | |
| K | 0.075 | typical | 1.90 typical | | |
| L | | 0.103 | _ | 2.6 | |
| М | | 0.024 | _ | 0.6 | |
| DIM. | GRADIENT | | | | |
| М | 10° max. 7 | | | | |
| N | 2° 30° | | | | |

7. Applicable on all sides

Europe Tel: 44.1908.574.200 / Fax: 44.1908.574.300

Asia/Pacific Tel: 81.44.844.8296 / Fax: 81.44.844.8298



Surface Mount Plastic PIN Diodes

M/A-COM Products Rev. V20

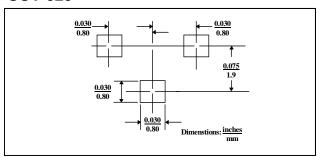
Mounting Information

The illustration indicates the recommended mounting pad configuration for the SOT-23, SOT-323, SOT-143, and SC-79 packages. Solder paste containing flux should be screened onto the pads to a thickness of 0.005-0.007 inches. The plastic package is placed in position, firmly adhering to the solder paste.

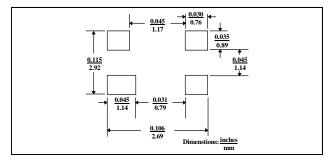
Permanent attachment is performed by a reflow soldering procedure during which the tab temperature does not exceed +275 °C and the body temperature does not exceed +250 °C, for standard models and +260 °C for the RoHS compliant devices.

Please refer to Application Note M538 for surface mounting instructions.

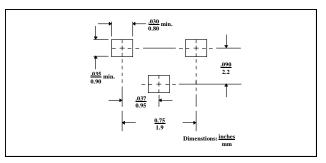
SOT-323



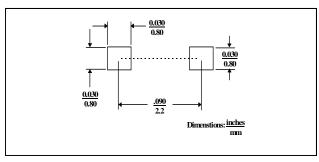
SOT-143



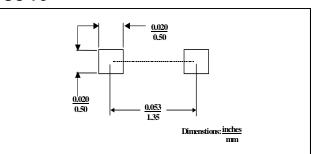
SOT-23



SOD-323



SC-79



PRELIMINARY: Data Sheets contain information regarding a product MA-COM Technical Solutions has under development. Performance is based on engineering tests. Specifications are typical. Mechanical outline has been fixed. Engineering samples and/or test data may be available. Commit-MA-COM Technical Solutions and its affiliates reserve the right to make changes to the ment to produce in volume is not guaranteed.

Europe Tel: 44.1908.574.200 / Fax: 44.1908.574.300

Asia/Pacific Tel: 81.44.844.8296 / Fax: 81.44.844.8298 Visit www.macom.com for additional data sheets and product information.

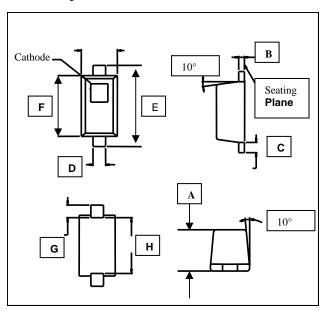


Surface Mount Plastic PIN Diodes

M/A-COM Products Rev. V20

Case Styles (Cont'd)

SC-79 Case Style 1279



SC-79 (Case Style 1279)

| | INC | HES | MILLIM | ETERS | | | |
|------|-------|-----------|--------|-------|--|--|--|
| DIM. | MIN. | MIN. MAX. | | MAX. | | | |
| Α | 0.020 | 0.028 | 0.51 | 0.71 | | | |
| В | 0.003 | 0.008 | 0.08 | 0.20 | | | |
| С | 0.006 | 0.010 | 0.15 | 0.25 | | | |
| D | 0.010 | 0.014 | 0.25 | 0.36 | | | |
| E | 0.059 | 0.067 | 1.50 | 1.70 | | | |
| F | 0.043 | 0.051 | 1.09 | 1.30 | | | |
| G | 0.011 | 0.012 | 0.28 | 0.30 | | | |
| Н | 0.037 | 0.043 | 0.94 | 1.09 | | | |
| I | 0.027 | 0.035 | 0.69 | 0.89 | | | |

[•] Europe Tel: 44.1908.574.200 / Fax: 44.1908.574.300

[•] Asia/Pacific Tel: 81.44.844.8296 / Fax: 81.44.844.8298